




Welcome Families!

Parent Night

Mastering Schoology
October 15, 2020
6-7 pm

***Presenters: Sandi Jimenez-Principal
John Noonan-Asst. Principal
Whitney Elliott-Staff Development Teacher
Laura Zimmerman-Reading Specialist/Literacy Coach***

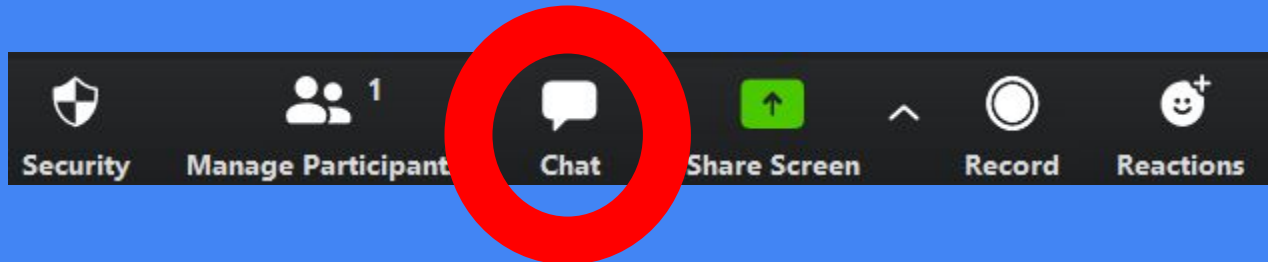


Housekeeping:

Please **MUTE** your microphone.
You may choose to have your camera on or off.



*Do you have a question during the presentation? Please feel free to use the **CHAT** feature. We will monitor the chat and answer questions at the end of the meeting.*





How comfortable are you with Schoology?



1



2



3



4



5

Please put your response in the chat.



Chat

In this session we will learn...

- how to access the Schoology Learning Management System.
- the features of Schoology.
- the contents of a Schoology course.
- how to set up a parent Schoology account.
- how to get Parent Schoology Support.



Access to Schoology



bcpstone.bcps.org



Welcome to BCPS One
BALTIMORE COUNTY PUBLIC SCHOOLS

The screenshot shows the login page for BCPS One. It features the "TEAM BCPS" logo on the left. The login form includes fields for "Username" and "Password", a "LOG IN" button, and a link for "Forgot Password? | Create Account" which is circled in red. At the bottom, there is a note: "BCPS students and staff use username. All others use e-mail address." and a small ID number: "4v3-1602607590366".

BCPS ONE: Schoology



Welcome **STUDENTS**

[Support](#) | [Log Off](#)



Student

Need Support? [BCPS One Support Center](#)




In this session we will learn...

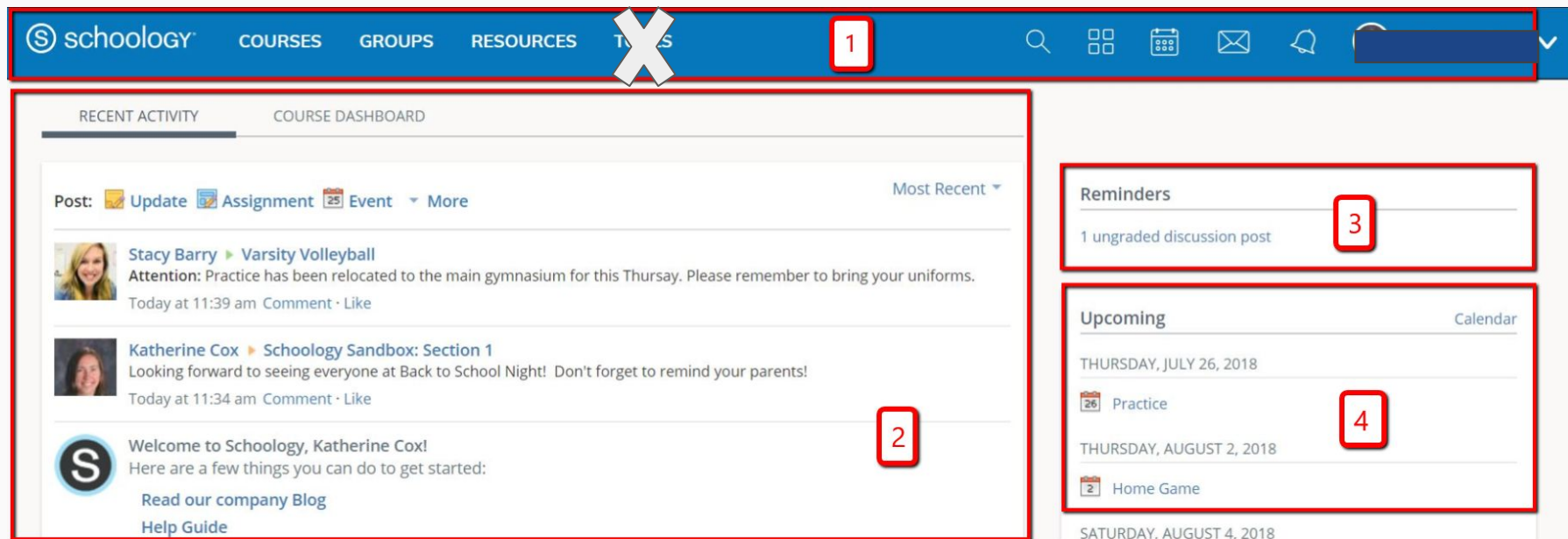
- how to access Schoology Learning Management System.
- ● the features of Schoology.
- the contents of a Schoology course.
- how to set up a parent Schoology account.
- how to get Parent Schoology Support.



What does
 Schoology look
 like?



Schoology Homepage



The screenshot shows the Schoology homepage with several red boxes and numbers highlighting specific features:

- Box 1:** The top navigation bar, which includes the Schoology logo, links for COURSES, GROUPS, RESOURCES, and a large 'X' icon. To the right of these links is a red box containing the number '1'.
- Box 2:** The 'RECENT ACTIVITY' section, which is the main content area on the left. It contains a list of posts from users like Stacy Barry and Katherine Cox, and a welcome message from Schoology. A red box with the number '2' is placed at the bottom right of this section.
- Box 3:** The 'Reminders' section on the right, which shows '1 ungraded discussion post'. A red box with the number '3' is placed to the right of this section.
- Box 4:** The 'Upcoming' section on the right, which shows a calendar for Thursday, July 26, 2018, with events like 'Practice' and 'Home Game'. A red box with the number '4' is placed to the right of this section.

The interface also includes a search bar, a grid icon, a calendar icon, an email icon, a chat icon, and a user profile dropdown menu in the top right corner.

What else is on the Schoology dashboard?



Calendar

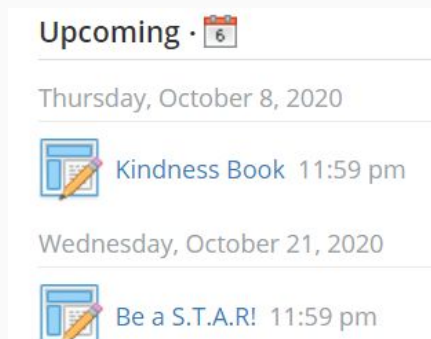
Notifications

Messages

Calendar

There are two ways to access the calendar-this is where you will find due dates for assignments as well as school-wide activities.

1. On the right side of the Schoology Dashboard




2. Click on the CALENDAR icon.



Messages



You and your student can send a message directly to the teacher by using this icon. Simply click the icon and then click on “New Message”



This is also where your child will see messages from his/her teacher. The number indicates the number of messages needing to be read.

Messaging on Schoology

The screenshot displays the Schoology user interface. At the top is a dark blue navigation bar with the Schoology logo, links for COURSES, GROUPS, RESOURCES, and TOOLS, a search icon, a grid icon, a calendar icon, an email icon with a notification badge, a chat icon with a notification badge, and a user profile for Mr. Thomas. Below the navigation bar, the interface is divided into two main sections: RECENT ACTIVITY and COURSE DASHBOARD. The RECENT ACTIVITY section shows a list of posts from Mr. Thomas and Herbert Lopez in the English 101: Section 1 course. The COURSE DASHBOARD section on the right includes a Reminders box showing 2 ungraded assignment submissions and 1 ungraded discussion post, and an Upcoming box showing a calendar view with events for Thursday, July 12, 2018 (Do-It-Yourself: Study Guide Edition) and Friday, July 13, 2018 (Reading Assignment: Unit 1).

Navigation Bar: schoology COURSES GROUPS RESOURCES TOOLS Search Grid Calendar Email 1 Chat 1 Mr. Tho...

Tabs: RECENT ACTIVITY COURSE DASHBOARD

Post: Update Assignment Event More Most Recent ▾

Mr. Thomas ▸ English 101: Section 1
We had a great time today in class discussing Romeo & Juliet! So many ways in which we identify with the characters and conflicts today. Great day of learning!
Tue Jul 10, 2018 at 11:57 am [Comment](#) · [Like](#)

Herbert Lopez ▸ English 101: Section 1
Is it possible to move the quiz to next week since we had a snow day?
Fri Jun 22, 2018 at 10:13 am [Comment](#) · [Like](#)

Herbert Lopez ▸ English 101: Section 1
My name is Herbert and I've already read A Series of Unfortunate Events. It is my favorite book!
Thu Jun 21, 2018 at 2:52 pm [Comment](#) · [Like](#)

👍 2 people liked this

Mr. Thomas ▸ English 101: Section 1
Which book should the class read next?

Reminders

2 ungraded assignment submissions
1 ungraded discussion post

Upcoming [Calendar](#)

THURSDAY, JULY 12, 2018

Do-It-Yourself: Study Guide Edition
11:59 pm

FRIDAY, JULY 13, 2018

Reading Assignment: Unit 1
11:59 pm

WEDNESDAY, JULY 18, 2018

Romeo and Juliet Discussion
11:59 pm

FRIDAY, JULY 20, 2018

Notifications



When “new” material is uploaded into a course, your child will be notified through the bell icon. The number indicates the number of notifications your child has received. When you click on the bell, you will see what the teacher has recently uploaded to Schoology and the course where the new information is found.

Questions?



In this session we will learn...

- how to access Schoology Learning Management System.
- the features of Schoology.
- ● what's inside of a Schoology course.
- how to set up a parent Schoology account.
- how to get Parent Schoology Support.



Access to Schoology



bcpstone.bcps.org



Welcome to BCPS One
BALTIMORE COUNTY PUBLIC SCHOOLS

The screenshot shows the login page for BCPS One. It features the "TEAM BCPS" logo on the left. The login form includes fields for "Username" and "Password", a "LOG IN" button, and a link for "Forgot Password? | Create Account" which is circled in red. At the bottom, there is a note: "BCPS students and staff use username. All others use e-mail address." and a small ID number: "4v3-1602607590366".

BCPS ONE: Schoology



Welcome **STUDENTS**

[Support](#) | [Log Off](#)



Student

Need Support? [BCPS One Support Center](#)



Schoology: Courses



COURSES

GROUPS

RESOURCES

GRADE REPORT



This is where you will see all of your child's classes which are labeled as courses. Students will have the following courses:

- Homeroom
- Language Arts
- Math
- Content (Social Studies/Science/Health)
- Specials (Art, Music, Physical Education, Library Media and Technology)

What's Inside a Course?

bcps.schoology COURSES GROUPS RESOURCES GRADE REPORT

My Courses

Courses

KINDERGARTEN NOLD SEC 004

ART KG
Sec 004
Shady Spring Elem

Ms. Nold's Homeroom

HOMEROOM
Sec 004
Shady Spring Elem

Library/Media Nold Kindergarten

LIBRARY/MEDIA KINDERGARTEN
Sec 004
Shady Spring Elem

Math

MATHEMATICS KG
Sec 004
Shady Spring Elem

MUSIC VOCAL KG

Sec 004
Shady Spring Elem

NOLD

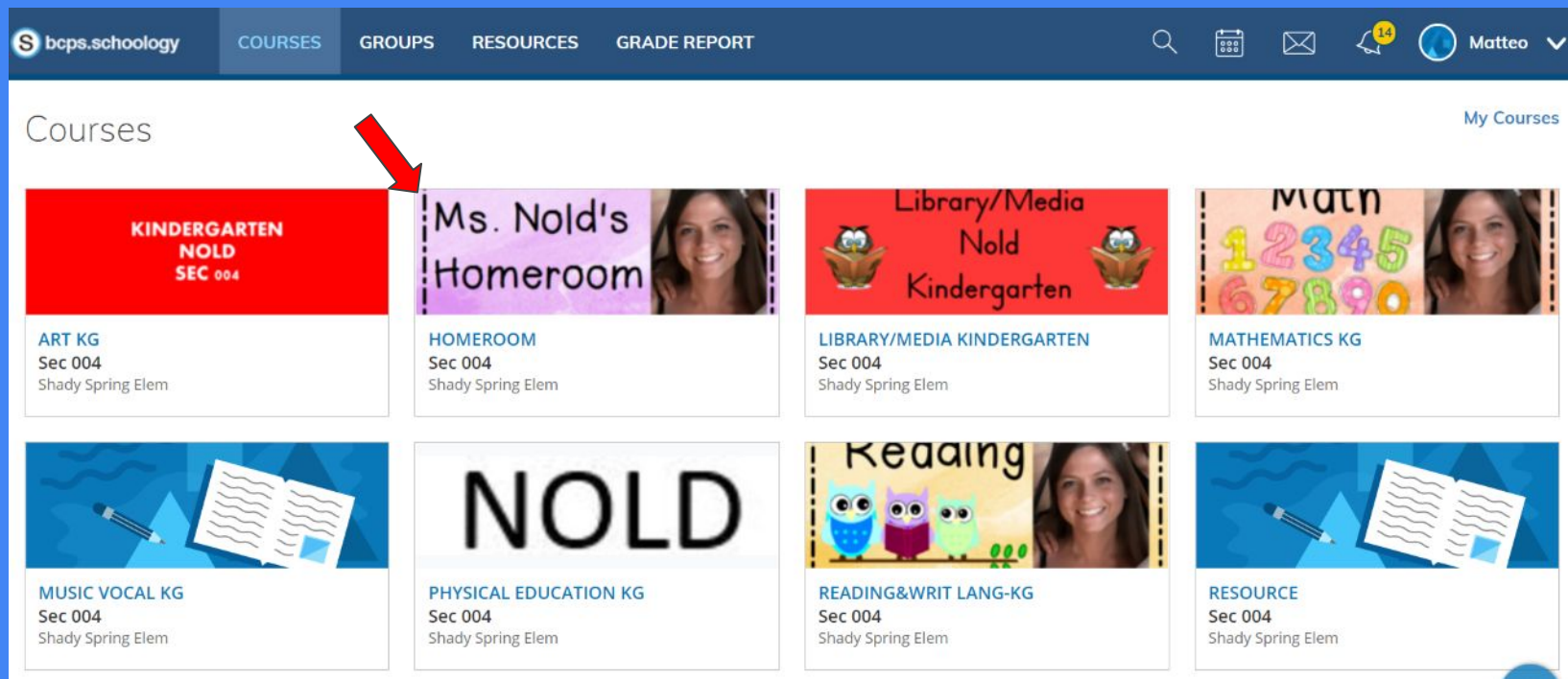
PHYSICAL EDUCATION KG
Sec 004
Shady Spring Elem

Reading

READING&WRIT LANG-KG
Sec 004
Shady Spring Elem

RESOURCE

Sec 004
Shady Spring Elem



Homeroom

bcps.schoology COURSES GROUPS RESOURCES GRADE REPORT

HOMEROOM: Sec 016
Shady Spring Elem

Materials

- Updates
- Grades
- DBQ Online
- Discovery Education
- Icurio
- McGraw Hill K-12 SSO
- netTrekker
- SAFARI Montage

Information

Kelly Spragg

Grading periods
MP 1 2020-2021, MP 2 2020-2021, MP 3 2020-2021, MP 4 2020-2021

Virtual Classroom

Welcome to Mrs. Spragg's Class!

Google Meet Code: Spragg16
Specials: Spragg16sp

My Courses

- Language Arts
- Social Studies
- Health
- Math
- Science

Important Information

OUR CLASS SCHEDULE

	MONDAY	TUESDAY	WEDNESDAY	THURSDAY	FRIDAY
9:15-9:30	Morning Meeting	Morning Meeting	Morning Meeting	Morning Meeting	Morning Meeting
9:30-10:00	Library	Music	PE	Art	Computer
10:00-10:30	Phonics	Phonics	group 4	Phonics	Phonics
10:30-11:00	Small groups	Small groups	group 3	Small groups	Small groups
11:00-11:30	ELA	ELA	group 2	ELA	ELA
11:30-12:00	Small groups	Small groups	group 1	Small groups	Small groups

The teacher's homeroom course has the daily schedule posted, as well as direct links to each of the content courses listed above.

COURSES

This is the backbone of teaching and learning; it's like a virtual classroom.

Here, you will find:

- daily schedules
- instructional materials and assignments that are completed independently (asynchronous) .
- an area for important announcements and reminders as well as a calendar.
- your child's grades

Let's look inside a Schoology Course!



Materials

Updates

Grades

DBQ Online

Discovery Education

icurio

McGraw Hill K-12 SSO

netTrekker

SAFARI Montage

Information

Kelly Spragg

Grading periods

MP 1 2020-2021, MP 2 2020-2021, MP 3 2020-2021, MP 4 2020-2021

HOMEROOM: Sec 016

Shady Spring Elem



Notifications

All Materials



Virtual Classroom

Welcome to Mrs. Spragg's Class!

Google Meet Code: Spragg16
Specials: Spragg16sp



My Courses

Language Arts



Social Studies



Health



Math



Science



Important Information

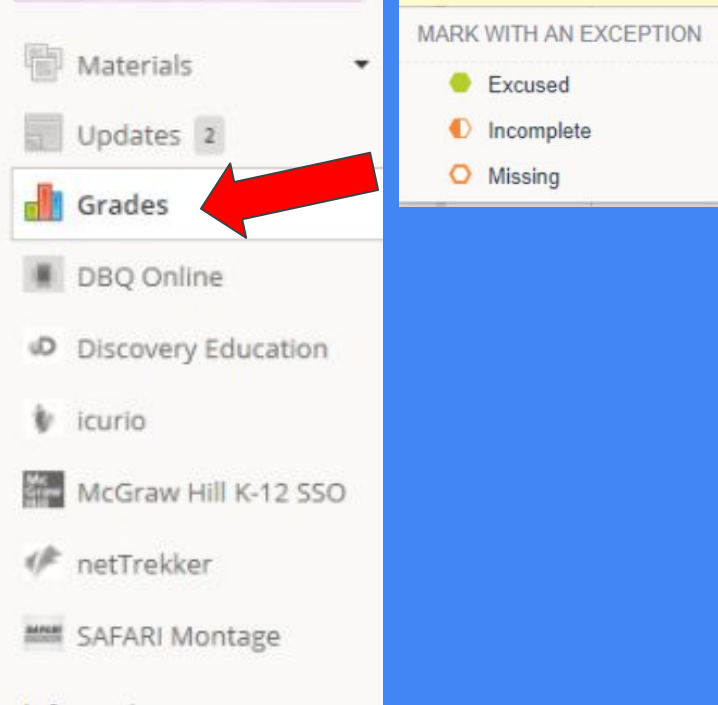
TEACHING LEVEL GRADES

OUR CLASS SCHEDULE

	MONDAY	TUESDAY	WEDNESDAY	THURSDAY	FRIDAY
9:15-9:30	Morning Meeting	Morning Meeting	Morning Meeting	Morning Meeting	Morning Meeting
9:30-10:00	Library	Music	P.E.	Art	Computer
10:00-10:30	Phonics	Phonics	Group 1	Phonics	Phonics
10:30-11:00	Small Groups	Small Groups	Group 2	Small Groups	Small Groups
11:00-11:30	ELA	ELA	Group 3	ELA	ELA
11:30-12:00	Small Groups	Small Groups	Group 4	Small Groups	Small Groups

Grades

Students and parents can access grades in Schoology. Click on “grades” to see your student’s assignments (complete, missing, incomplete).



The screenshot shows the Schoology sidebar menu. The 'Grades' option, represented by a bar chart icon, is highlighted with a red arrow. To the right of the sidebar, a 'MARK WITH AN EXCEPTION' dropdown menu is open, showing three options: 'Excused' (green hexagon), 'Incomplete' (orange hexagon), and 'Missing' (orange hexagon).

- Materials
- Updates 2
- Grades**
- DBQ Online
- Discovery Education
- icurio
- McGraw Hill K-12 SSO
- netTrekker
- SAFARI Montage

MARK WITH AN EXCEPTION

- Excused
- Incomplete
- Missing

Practice Spelling Words with wh and ar	9/12/20 11:59pm	— Excused
Show What You Know: Listen for the sounds Getting Started Lesson 10	9/19/20 11:59pm	— Excused
Show what You Know: Matching Words with ch, sh, and th	9/26/20 11:59pm	CD
Unit 1 Lesson 1 Assessment	9/26/20 11:59pm	CD
Unit 1 Lesson 2 Day 1-5 Writing Sentences with Compound Words	10/02/20 11:59pm	P
Unit 1 Lesson 2 Assessment	10/04/20 11:59pm	—
Unit 1 Lesson 3 Assessment	10/10/20 11:59pm	CD
Unit 1 Lesson 3 Day 4 Comprehension and Fluency	10/10/20 11:59pm	CD

Questions?




In this session we will learn...

- how to access Schoology Learning Management System.
- the features of Schoology.
- the contents of a Schoology course.
- how to set up a parent Schoology account.
- how to get Parent Schoology Support.

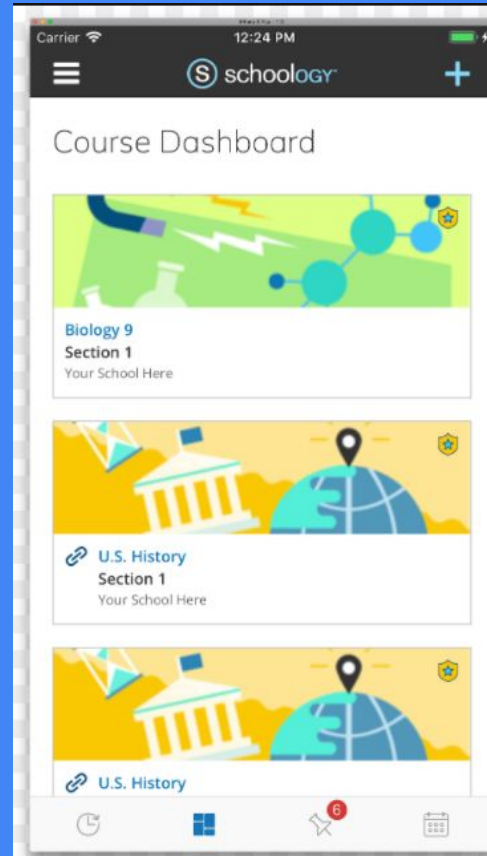



Accessing Schoology as a Parent/Guardian

*Let's watch a quick
video on how to access
Schoology.*



Download the Schoology App in your App Store




In this session we will learn...

- how to access Schoology Learning Management System.
- the features of Schoology.
- the contents of a Schoology course.
- how to set up a parent Schoology account.
- ➔ how to get Parent Schoology Support.



Schoology Support



If you want further information regarding your child's virtual learning, go to www.bcps.org

Click on the parents tab

Parents ▶

Scroll down to [Schoology Support](#) where you can **opt-in** to receive the Parent Digest. This is an e-mail summary report that parents can choose to receive either daily or weekly. This report outlines all student activity in Schoology for the day/week. Parents can view a list of all assignments for all courses as well as any grades received.



Baltimore County Public Schools
Raising the bar, Closing gaps, Preparing for our future

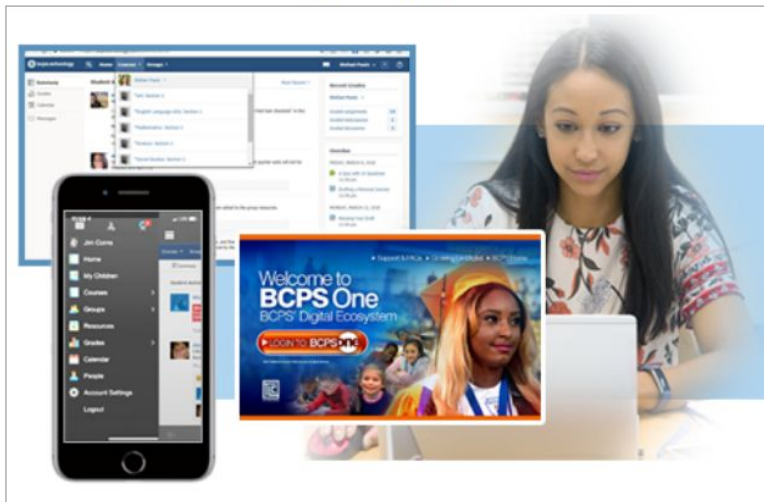
[Schools ▶](#)[Students ▶](#)[Staff ▶](#)[Parents ▶](#)[Community ▶](#)[Calendars ▶](#)[Leadership ▶](#)[System ▶](#)

Resources

- Home
- Featured Tip Archive



Parent Schoology Support



Welcome!

The Schoology Learning Management System is accessible to parents through [BCPSOne](#) or the Schoology mobile app. Schoology on [BCPSOne](#) gives parents and students quick, 24/7 access to student courses, grades, and assignments. This page is designed to provide Schoology tips and resources to support parents with navigating the Schoology site.



schoology

Featured Tip

Questions?



Future Parent Meetings

- ~~October 14, 2020:~~ Schoology
- November 18, 2020: Digital Resources
- December 16, 2020: Parent University
- January 20, 2020: Baltimore County Public Library
- February 10, 2020: How to Read the Report Card
- March 10, 2020: T.B.D.

Follow US on...



@ShadySpringES



Official Shady Spring ES

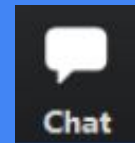


Additional information, including this presentation, can be found on our website at
shadyspringes.bcps.org



Please share one new feature you learned about and plan on using from tonight's Schoolology session.

Please put your response in the chat.



Survey

Please take the time to complete the survey provided in the chat bar of this meeting. [Survey](#)

This will allow members of the Shady Spring Staff to assist you with any additional support needed in order to continue with a successful school year.

THANK-YOU for attending tonight's Parent Workshop!